



'All specifications are subject to change without notice.


'All trademarks and registered trademarks are property

of their respective owners.

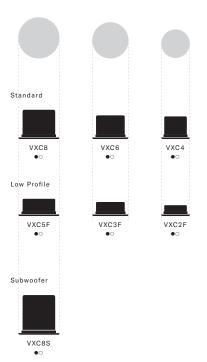


VXS, VXC and VXL series speakers have been optimized specifically for commercial sound applications, with accurate sound inspired by our long history of musical instrument production plus visual design that blends easily with any décor. Choose the models that best suit your needs from our ample lineup.


# Surface-mount Speakers/Subwoofers **VXS SERIES**



# In-ceiling Speakers/Subwoofers **VXC SERIES**



# Column-type Line Array Speakers **VXL SERIES**



# **Recommended Combinations**

# For Simple Sound Systems

MA/PA Series

Recommended applications: Cafes, restaurants, bars, retail stores, classrooms, presentation rooms, etc.



# For Advanced Sound Systems

- MTX/MRX/XMV Series
- Controllers
- Peripherals

Recommended applications: Conference rooms, lecture halls, restaurants, hotels, banquet halls, office complexes, multi-purpose facilities, shopping malls, etc.





# **WHAT** SETS **APART**

With such a prolific history of instrument manufacture comes a unique musical sensibility that deeply influences all our speaker lineups. We won't settle for anything less than truly authentic, superior sound that satisfies the most discriminating tastes.

We've adopted a uniquely utilitarian approach to speaker design that derives its aesthetic from the functionality of the speaker's construction so that every curve and corner serves a purpose that will ultimately benefit our customers and their clientele— with style.

Our meticulous parts and material selection process and innovative proprietary technologies ensure the same level of durability and reliability as our acclaimed professional audio gear and masterfully crafted musical instruments.







Just like lighting, aroma, and interior design, the sounds a customer is initially exposed to can have a significant impact on their comfort and enthusiasm for your business.

Creating an inviting, high-quality sonic environment will not only complement your other stylistic choices, but influence per-customer spending and repeat business.

Yamaha is invested in the creative choices you make with your space by providing state-of-the-art products with superb musicality that ensure your vision resonates with everyone who enters.

# **SHOWCASE**

Yamaha - The Sound Business Choice













Billund Airport (Airport, Denmark)



Stone Harbor Municipal Courthouse (Courthouse, USA)





Thermes Marins Monte-Carlo (Spa, Monaco)



Eglise Saint-Denis-Sainte-Foy (Church, France)



La Maison du Sake (Restaurant, France)



Victoria & Albert (Museum, UK)



Scalaria (Hotel, Austria)







Walkerhill Hotel & Resort (Hotel, Korea)





# **Attractive, Discreet Design for Elegant Spaces**

It is our goal to offer the most pleasing environments possible, both sonically and visually. The sleek curves and attractive, minimalist design of VXS series make them easily adaptable to any commercial environment seeking a unique, subtle complement to the overall aesthetic.



# **Safe and Efficient Installation**

The brackets supplied with the VXS series are all you need for smooth, streamlined wall or ceiling mounting. The bracket itself is a compact design that facilitates mounting in tight spaces, while incorporating features for safe, efficient installation.

# **VXS SERIES**

# Subwoofer Standard VXS5 VXS10S VXS3S VXS3F VXS1ML

# Recommended for

**Background Music System** 

VXS8/VXS5





A press-in bracket design leaves both hands free for easy wiring and angle adjustment.



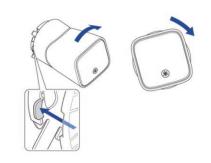
Reverse-thread screws and safety pin prevent damage or injury due to the speaker accidentally falling during installation.



A design that prevents lateral movement during ceiling installation simplifies vertical angle adjustment.

## VXS1ML





Align the speaker to the notch on the mounting bracket, and then attach the speaker. Secure the speaker by turning it clockwise.

# Featured Model



Bigger isn't always better, and for more intimate commercial environments in particular, a subtle approach to the sights and sounds your customers experience can often leave a stronger impression. Yamaha's ultra-compact VXS1ML provides an attractive interior accent, while filling your space with music that helps shape your overall aesthetic and inspires your clientele.

## Blending into Any Décor

### A remarkably small cube with elegantly flowing lines and surfaces.

# Carefully selected and tuned 1.5"

# driver with neodymium magnet, realizing wide coverage.



# Recommended Subwoofer: VXS3S

In situations where more substantial low end is required, the compact VXS3S subwoofer is a perfect match for the VXS1ML. Featuring unique SR-Bass™ technology, the VXS3S delivers impactful bass performance while reducing the enclosure size.



Room-filling Sound Experience Installation Friendly

VXS1ML



Wall-mount, ceiling mount, In-ceiling\*,

or hanging from lighting rail\*.

\*with optional accessories

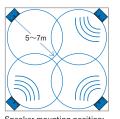
VXS3S

# Tips for System Design & Installation

# Speaker Layout

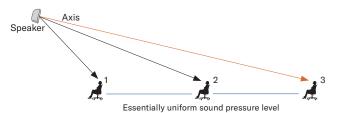
The coverage area of surface-mount speakers will depend on the mounting height rather than ceiling height. With surface-mount speakers installed at a height of around 3 meters, the coverage area will be somewhere between 5 and 7 meters, as shown in the below figure.

Higher speaker mounting positions will result in larger coverage circles: between 1 and 2 meters increase in diameter for every 1 meter in height, approximately.



Speaker mounting position: around 3m height

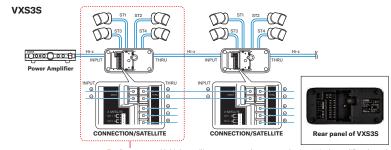
Uniform sound pressure level can easily be achieved throughout the listening plane with speakers that include by aligning the speaker's axis with the head of the most distant target (listener). This works because of the relationship between distance and coverage angle. When the perpendicular axis is aligned with the last row, the natural distance attenuation at the last row and the off-axis attenuation at closer rows tend to result in uniform SPL distribution.



\*Yamaha provides dedicated speaker software application CISSCA for designing simple installation such as in-store background music system. Please see page 12 for the details.

## **Satellite Connection**

The VXS10S/VXS3S subwoofers have satellite connectors on the rear panel, minimizing the number of amplifier channels required to get a system up and running. And since the subwoofers support high-impedance connections, it is possible to connect low-impedance satellite speakers while the subwoofer is connected to a high-impedance system. A built-in high-pass filter is automatically applied to the satellite speakers, providing exceptionally smooth, natural frequency crossover from subwoofer to satellites.



Basic system Multiple satellite systems can be structured using a single amplifier channel.







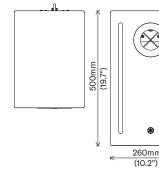
VXS3F Net Weight (with bracket): 1.1kg (2.4lbs), VXS3FT Net Weight (with bracket): 1.7kg (3.7lbs) \*A transformer is attached to a bracket of the VXS3FT (Hi-Z model)

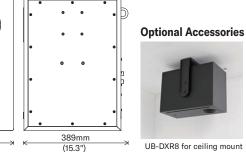
# $\mathbf{B}$ W



Net Weight: 0.17 kg (0.37lbs)

# VXS10S/VXS10ST





UB-DXR8 for ceiling mount

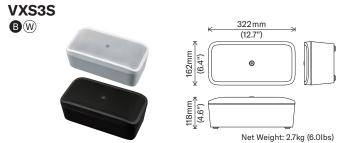
VXS10S Net Weight: 16.5kg (36.4lbs) VXS10ST Net Weight: 19.5kg (43.0lbs)

# **Optional Accessories**





CMA1M for in-ceiling mount RMA1M for lighting-rail mount





CMA3S for in-ceiling mount

\*Dedicated mounting bracket is included in each model.

Standard Compact Subwoofer









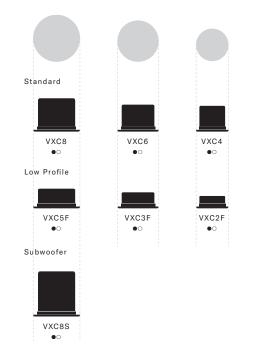


		VXS8/	VXS8W	VXS5/	VXS5W	VXS3F/VXS3FW	VXS3FT/VXS3FTW	VXS1MLB/VXS1MLW	VXS10S/VXS10SW	VXS10ST/VXS10STW	VXS3SB/VXS3SW
VXS series			VA version* (EN54-24 model)		VA version* (EN54-24 model)						
Speaker type		2-way, Bass reflex		2-way, Bass reflex		Full-range, Acoustic suspension		Full-range, Acoustic suspension	Subwoofer, Bass reflex		Subwoofer, SR-Bass™
Components LF		8″		5.25"		3.5″		1.5″	10" Dual Voice Coil		3.5″
·	HF	1		0.75″		3.5		1.5	-		-
Crossover fr			kHz		Hz		-			-	-
	range (-10dB)	51Hz -	20kHz	62Hz -	20kHz	130Hz	- 20kHz	180Hz – 20kHz	45Hz	- 250Hz	65Hz - 180Hz
Nominal cov (Horizontal :		H100°	x V100°	H120°	H120° x V120°		H150° x V160°		-		-
Power	NOISE		DW .	75W		20W	-	5W	100W + 100W	-	20W
rating	PGM		OW		OW	40W	-	10W	200W + 200W	-	40W
	PEAK	360W			OW	80W	-	20W	400W + 400W	-	80W
Nominal imp			3Ω		Ω	8Ω	45141 75141 0 6141	8Ω	8Ω + 8Ω		8Ω
Transformer	100V	60W, 30W, 15W		30W, 15W, 7.5W		-	15W, 7.5W, 3.8W	-	-	200W, 100W, 50W	15W, 7.5W, 3.8W
tap	70V	60W, 30W, 15W, 7.5W		30W, 15W,	7.5W, 3.8W	-	15W, 7.5W, 3.8W, 1.9W	-	-	200W, 100W, 50W, 25W	15W, 7.5W, 3.8W, 1.9W
	Sensitivity (1W, 1m)	91dB SPL (Half-space)	89dB SPL (Full-space)	89dB SPL (Half-space)	88dB SPL (Full-space)		B SPL -space)	79dB SPL (Full-space)	96dB SPL (Half-space)		79dB SPL (Full-space)
SPL	Peak (Calculated, 1m)	117dB SPL	115dB SPL	114dB SPL	113dB SPL	105dB SPL	-	92dB SPL	125dB SPL	-	98dB SPL
Satellite filt	er	-	-	-	-	-	-	-	Network filter: HPF 200Hz, 6d		dB/OCT
Satellite imp	pedance	-	-	-	-	-	-	-	8Ω load	per satellite output reco	ommended
I/O connect	tors	Euroblock (4 pin)	Ceramic terminal block	Euroblock (4 pin)	Ceramic terminal block	Euroblock (4 pin)	Barrier strip	Euroblock (2 pin)	Input: Euroblock (4 pin) Satellite out: Euroblock (4 pin)		Input: Barrier strip Satellite out: Barrier strip
Magneticall	ly shielded					1	No				
Overload pr	otection				Full-ran	ge power limiting to p	rotect network and tran	sducers			
Enclosure	Cabinet	ABS (UL94 V-0)	ABS (UL94 5VB)	ABS (UL94 V-0)	ABS (UL94 5VB)	ABS (U	L94 5VB)	ABS (UL94 V-0)	N	MDF	ABS (UL94 V-0)
material	Baffle	PC/ASA	ABS (UL94 5VB)	PC/ASA	ABS (UL94 5VB)	ABS (U	L94 5VB)	ABS (UL94 V-0)		-	ABS (UL94 V-0)
Grille mater	rial		Powder coated pe	rforated aluminum		Powder coated perforated steel					Powder coated perforated steel
Finish	Black model		Munsell N3/RA	L 9017 (approx.)		Munsell N3/RAL 9017 (approx.)					
FINISH	White model		Munsell N9.3/R	AL9010 (approx.)		Munsell N9/RAL9010 (approx.)					
Dust and water resistance (IP rating)		IPS	IP35** IP35**		-		-	-		-	
Dimensions			x H430mm (16.9") nm (9.4")		( H280mm (11.0" ) nm (6.4" )	W184mm (7.3") x H130mm (5.1") x D94mm (3.7") W62mm (2.4") x H62mm (2.4") x D82mm (3.2") W260mm (10.2") x H500mm x D389mm (15.3")			W322mmmm (12.7") x H162mm (6.4") x D118mm (4.6")		
Net weight		8.2kg (	(18.1lbs)	3.6kg	(7.91bs)	1.1kg (2.4lbs)	1.7kg (3.7lbs)	0.17 kg (0.37lbs)	16.5kg (36.4lbs)	19.5kg (43.0lbs)	2.7kg (6.0lbs)
Packaging		Pair	Pair	Pair	Pair	Pair	Pair	Single	Single	Single	Single
Certificate		UL1480, NFPA70, CE, EAC, RoHS	EN54-24, CE, RoHS	UL1480, NFPA70, CE, EAC, RoHS	EN54-24, CE, RoHS	UL1480, NFPA70, CE, RoHS	UL1480, NFPA70, CE, EAC, RoHS	UL1480, NFPA70, CE, RoHS	CE, EAC, RoHS	CE, EAC, RoHS	UL1480, NFPA70, CE, RoHS
EN54-24 Do	oP number	_	0359-CPR-00406	_	0359-CPR-00406	_	_	_	-	_	_

<sup>\*</sup> VA versions are not available in some regions.

<sup>\*\*</sup> IP34 when installing the speaker to the ceiling vertically.

# **VXC SERIES**



Recommended for

**Background Music System** 

# **Smart Design for Safer. Faster Installation**

The VXC ceiling speakers come with smart mechanical features that contribute to significantly safer, faster installation. And since these models support both low-impedance and high-impedance connection, the need for extra stock is minimized and systems can be designed to ideally meet the requirements of any application.



A built-in "Carrying Band" not only makes the speaker easy to carry around, but also increases safety when working on a stepladder.

Double threaded screws used for the

speaker clamp mechanism allow the

clamps to be tightened twice as fast

The supplied speaker grilles are

firmly and elegantly held in place

by powerful magnets. An anti-drop

as conventional screws.

**Streamlined** 

wire is also included.



An "Anti-Drop Tab" mechanism securely holds the speaker in place so that the installation can proceed safely and efficiently. There's also a release lever that allows the speaker to be smoothly removed from the ceiling as required.



Both high-impedance and low-impedance connections are supported, and speaker wattage can be easily switched even after installation.



The supplied grilles can be painted any color to match interior decor.





## **Anti-Drop Tab**



# Featured Model



Featuring a newly designed speaker driver unit, optimally tuned for music playback, the VXC2F's super slim, lightweight construction and flexible design can easily adapt to the strictest installation limitations, ensuring superb audio performance wherever they're placed. It allows you to streamline the installation process and seamlessly integrate high-quality audio into a restaurant, retail, or professional environment, which proves that style and substance aren't always mutually exclusive.

# **Super Slim Back Can**

A back can less than 76.2mm/ 3 inches deep, which directly contributes to flexible installation.

Recommended Subwoofer: VXC8S

Yamaha also offers an in-ceiling subwoofer that ideally matches

for VXC series speakers, smoothly extending the low frequency

range with superb sonic quality without spoiling interior design.

# Streamlined Design

Grilles with minimum rim width, available in black or white, and removable logo.



Suspension hardware and loudspeaker cosmetic cover designed for hanging from



Pendant-mount Option

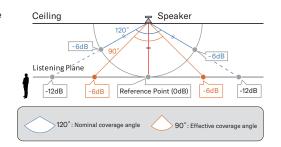
open ceilings.

# VXC2F VXC8S

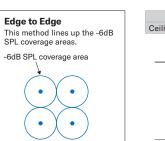
# Tips for System Design & Installation

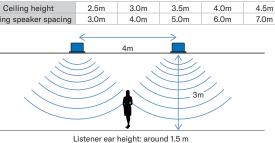
# **Speaker Layout**

It is important to note that the nominal coverage angle listed in ceiling speaker specifications is not the same as the speaker's actual effective coverage angle. SPL at the nominal coverage angle is 6dB lower than the on-axis SPL, measured at a constant distance from the speaker. The effective coverage angle is defined as the angle at which the SPL is 6dB lower than the on-axis SPL at the listening plane. The effective coverage angle is usually about 70~80% of the nominal coverage angle.



A number of methods can be employed when laying out speaker coverage areas. The "Edge to Edge" method is normally used for background music systems. The chart lists approximate coverage areas at a number of ceiling heights for standing listeners (listener ear height = around 1.5 meters). If the ceiling height is 3 meters, the coverage area will be approximately 4 meters. In this case a ceiling speaker spacing of 4 meters will provide uniform coverage with minimal volume variation.






## CISSCA

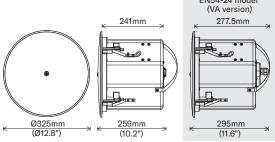
CISSCA, the Commercial Installation Solutions Speaker Calculator, is a Yamaha's dedicated software application that rapidly calculates the number of speakers required for optimum performance in installations, based on the size of the room, type of system, type of speakers, and speaker layout pattern. Output also includes an estimate of effective sound pressure level. CISSCA also has a "Report" function that makes it easy to create documentation. Downloadable from Yamaha website for free.



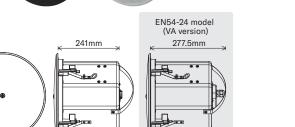


Calculation Report



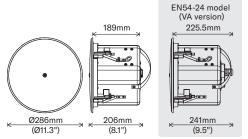


Net Weight: 6.6kg (14.6lbs) Cutout Size: Ø285mm (11.3")









Net Weight: 4.4kg (9.7lbs) Cutout Size: Ø247mm (9.8")

Ø285mm (Ø11.3")

→ × 112mm (4.4")

Net Weight: 2.5 kg (5.5 lbs) Cutout Size: Ø247mm (9.8")



VXC4 BW

219.5mm (9.1")

EN54-24 model

(VA version)

Net Weight: 2.6kg (5.7lbs) Cutout Size: Ø186mm (7.3")

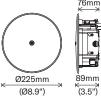
# VXC2F $\mathbf{B}$ W

(Ø8.9")

(7.7")








Net Weight: 1.7 kg (3.7 lbs) Cutout Size: Ø186mm (7.3")

# Weight: 3.1 kg (6.8 lbs) Cutout Size: Ø285mm (11.3")



13

# **Optional Accessories**

VXC3F



Low Profile Subwoofer Standard


VXC8	VXC6	VXC4	VXC5F	VXC3F	VXC2F	VXC8S
•0	•0	•0	•0	•0	•0	•0

		VXC8/	VXC8W	VXC6/	VXC6W	VXC4	4/VXC4W	VXC5F/	VXC5FW	VXC3F	/VXC3FW	VXC2FB/VXC2FW	VXC8SB/VXC8SW
VXC series	VXC series		VA version* (EN54-24 model)		VA version* (EN54-24 model)		VA version* (EN54-24 model)		VA version* (EN54-24 model)		VA version* (EN54-24 model)		
Speaker type	е		way, suspension		vay, suspension	Full-range, Bass reflex	Full-range, Acoustic suspension		range, reflex		-range, s reflex	Full-range, Bass reflex	Subwoofer, Band pass
Components	LF HF		3″ 1″	6. 0.7			4"	4	.5″	3	3.5″	2.5″	8″
Crossover fre		3kHz			kHz		-	-			-	-	-
Frequency ra			- 20kHz		20kHz		z - 20kHz		- 20kHz		- 20kHz	67Hz - 20kHz	44Hz - 200Hz
Nominal cove	erage (Conical)		00°		0°	130°			30°		40°	160°	-
Power	NOISE		OW		5W		30W	40W			.OW	15W	100W
rating	PGM		OW		OW		60W		OW		-OW	30W	200W
	PEAK	360W			OW	1	120W		OW		OW	60W	400W
Nominal imp	edance	3	3Ω	8	Ω		8Ω		ΒΩ		8Ω	8Ω	8Ω
Transformer	100V	60W, 30W, 15W		60W, 30	OW, 15W	30W, 15W, 7.5W		30W, 15W, 7.5W		15W, 7.5W, 3.8W		15W, 7.5W, 3.8W, 1.9W	60W, 30W, 15W, 7.5W
tap	70V	60W, 30W, 15W, 7.5W		60W, 30W	, 15W, 7.5W	30W, 15W, 7.5W, 3.8W		30W, 15W, 7.5W, 3.8W		15W, 7.5W, 3.8W, 1.9W		15W, 7.5W, 3.8W, 1.9W, 1W	60W, 30W, 15W, 7.5W, 3.8W
ODI	Sensitivity (1W, 1m)	90dB SPL (Half-space)	89dB SPL (Half-space)		3 SPL space)		dB SPL If-space)	89dB SPL (Half-space)	87dB SPL (Half-space)	87dB SPL (Half-space)	86dB SPL (Half-space)	86dB SPL (Half-space)	88dB SPL (Half-space)
SPL	Peak (Calculated, 1m)	116dB SPL	114dB SPL	111dB SPL		108	3dB SPL	111dB SPL	109dB SPL	106dB SPL	105dB SPL	104dB SPL	114dB SPL
I/O connectors		Euroblock (4 pin)	Ceramic terminal block	Euroblock (4 pin)	Ceramic terminal block	Euroblock (4 pin)	Ceramic terminal block	Euroblock (4 pin)	Ceramic terminal block	Euroblock (4 pin)	Ceramic terminal block	Euroblock (4 pin)	Euroblock (4 pin)
Magnetically	shielded						No	)					
Overload pro	tection					Full-rang	e power limiting to pro	tect network and	transducers				
Enclosure	Cabinet (Back Can)	Steel		St	eel		Steel	ABS (UL94 V-0)		ABS (l	JL94 V-0)	Steel	Steel
material	Baffle	HIPS		HIPS		HIPS		ABS (UL94 V-0)		ABS (UL94 V-0)		ABS (UL94 V-0)	ABS (UL94 V-0)
Grille materia	al					Powder	r coated perforated stee	el/Trim-ring: ABS (	UL94 V-0)				
F	Black model	Munsell N3/RAL 9017 (approx.)											
Finish	White model						Munsell N9.3/RA	L9010 (approx.)					
Dust and water resistance (IP rating)		-	IP32	-	IP32	-	IP32	-	IP32	-	IP32	-	-
Dimensions		Ø325mm (12.8") x D259mm (10.2")	Ø325mm (12.8") x D295mm (11.6")	Ø286mm (11.3") x D206mm (8.1")	Ø286mm (11.3") x D241mm (9.5")	Ø225mm (8.9") x D195mm (7.7")	Ø225mm (8.9") x D232mm (9.1")	Ø324mm (12.8")	) x D143mm (5.7")	Ø285mm (11.3"	) x D112mm (4.4")	Ø225mm (8.9") x D89mm (3.5")	Ø324mm (12.8") x D314mm (12.4")
Net weight		6.6kg	(14.6lbs)	4.4kg	(9.7lbs)	2.6k	g (5.7lbs)	3.1 kg	(6.8 lbs)	2.5 kg (5.5 lbs)		1.7kg (3.7lbs)	8.7kg (19.2lbs)
Packaging			Pair	Pair	Pair	Pair	Pair	Pair	Pair	Pair	Pair	Single	Single
Certificate		UL1480, UL2043, NFPA70, CE, EAC, RoHS	EN54-24, CE, RoHS	UL1480, UL2043, NFPA70, CE, EAC, RoHS	EN54-24, CE, RoHS	UL1480, UL2043, NFPA70, CE, EAC, RoHS	EN54-24, CE, RoHS	UL1480, NFPA70, CE, EAC, RoHS	EN54-24, CE, RoHS	UL1480, NFPA70, CE, EAC, RoHS	EN54-24, CE, RoHS	UL1480, UL2043, NFPA70, CE, EAC, RoHS	UL1480, UL2043, NFPA70, CE, EAC, RoHS
			0359- CPR-00405	-	0359- CPR-00405	-	0359- CPR-00405	-	0560- CPR-152190027	-	0560- CPR-152190028	-	-

<sup>\*</sup> VA versions are not available in some regions.



# **VXL SERIES**



Recommended for **Speech/Presentation System** 



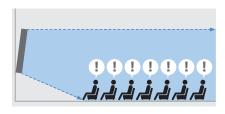
# **Blending Quality Sound with** Visual Elegance

Ultra slim 54mm width appearance thanks to the small 1.5" driver shared with VXS1ML yet redesigned with a large voice coil, delivering distortion-free sound over a broad band of playback frequencies.



# **Outstanding Projection** and Clear Sound Reinforcement

A line-array configuration significantly reduces the amount of reflection at the ceiling and floor surfaces, which means sound pressure is affected less by distance. As a result, clearer, more consistent sound can be delivered to back-of-house without making front-of-stage excessively loud.



# **Less Feedback Noise**

With line-array speakers the per-unit output is smaller than with point-source speakers, meaning that a microphone positioned nearby picks up less sound energy.

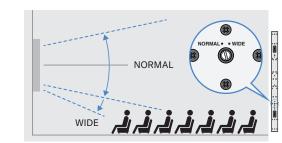


# Tips for System Design & Installation


# **Vertical Coverage Expansion**

The VXL1-16 and VXL1-24 feature special rear-panel switches that allow the lower vertical dispersion of the array to be easily expanded without having the angled speakers. This improves coverage at the front of the listening area in situations where the speakers are installed at a high location.

\*VXL1-8's vertical dispersion is fixed

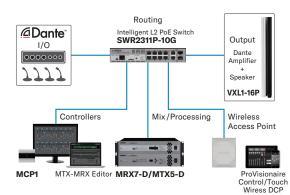


# **Double Speakers**



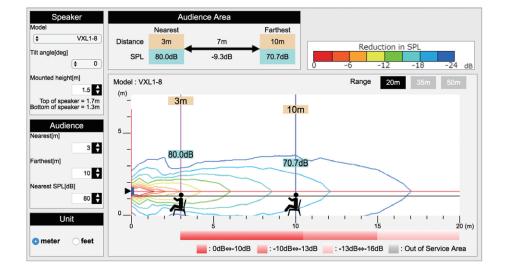
# Dante+PoE Solution (VXL1-16P)

With audio distributed via a Dante network and PoE power supplied from a PoE compliant L2 switch, the speaker system can be constructed as a network. Simple wiring via LAN cables, easy installation, and no need for a power amp contribute to the flexibility of installation. allowing you to construct an elegant space-saving sound system.



## **VXL Selection Assistant**

VXL Selection Assistant is a dedicated app available for free on Yamaha website, which is intended to assist the selection of the most appropriate VXL speaker model for speech reproduction applications. The App will provide an indication of whether good amplified sound can be provided across the audience area by calculating the difference in SPL between the nearest and furthest audience members. Good amplified sound can be expected if the SPL range across the audience area is within 10 dB.



The following shows a quick reference guide for appropriate selection of the VXL series.

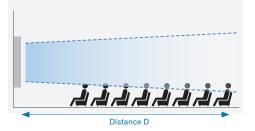
	Distance D
VXL1-8	9.5m (31 feet)
VXL1-16	13.5m (44 feet)
VXL1-24	25m (82 feet)

\*Distance from the speaker to the nearest audience: 3m \*Distance from the floor to the bottom of the speaker: 1.1m

For much larger space, the use of double speakers in vertical coupling is recommended.

	Distance D
	Distance D
VXL1-16 + VXL1-16	33m (108 feet)
VXL1-24 + VXL1-16	42m (138 feet)
VXL1-24 + VXL1-24	46m (151 feet)

\*Distance from the speaker to the nearest audience: 4m \*Distance from the floor to the bottom of the speaker: 1.1m



D: Distance from the speaker to the farthest audience\*

\*The SPL difference between the nearest and the farthest is within 10dB SPL.

# VXL1-24 Bw VXL1-16 VXL1-8 104mm 54mm (4.1") (2.1") 104mm 54mm (4.1") (2.1") 104mm 54mm (4.1") (2.1") 104mm 54mm (4.1") (2.1") Net Weight: 5.5kg (12.1lbs) Net Weight: 3.9kg (8.6lbs) Net Weight: 2.1kg (4.6lbs) Net Weight: 5kg (11.0lbs)

\*Dedicated mounting bracket is included in each model.

# **Optional Accessories**

Acces	sories	Installation	VXL1-24	VXL1-16	VXL1-8	VXL1-16P	Description
Default (Supplied bracket)			~	<b>✓</b>	<b>✓</b>	<b>~</b>	For seamless wall mounting. This bracket does not allow angle adjustment.
WMB-L1		1	~	<b>~</b>	<b>~</b>	~	Bracket for 2-axis adjustment of a single array.
VCB-L1			~	<b>✓</b>	N/A	N/A	Bracket for vertical mounting of two arrays, for increased SPL and extra projection.
VCSB-L1		1	with VXL1-16 VXL1-24	with VXL1-16 VXL1-24	N/A	N/A	Bracket for 2-axis adjustment of a two vertically linked arrays. The VCB-L1 and WMB-L1 are used together.
HCB-L1			with VXL1-24	with VXL1-16	with VXL1-8	<b>✓</b>	Bracket for side-by-side mounting of two arrays, for increased SPL and more focused horizontal dispersion that can minimize unwanted reflections from nearby surfaces.
PA-L1			~	<b>~</b>	<b>~</b>	<b>✓</b>	Bracket for pole mounting. Suitable pole size Ø35 mm.
ST-L1			<b>✓</b>	<b>~</b>	<b>~</b>	N/A	Transformer box for high-impedance connections. Ideal for multiple speaker layouts.







with WMB-L1, VCB-L1, VCSB-L1 with WMB-L1, HCB-L1

		Standard			PoE <b>I</b>
		VXL1-24	VXL1-16	VXL1-8	VXL1-16P
		•0	•0	•0	
VXL series		VXL1B-24/VXL1W-24	VXL1B-16/VXL1W-16	VXL1B-8/VXL1W-8	VXL1B-16P/VXL1W-16P
Speaker type		Full-range, Bass reflex	Full-range, Bass reflex	Full-range, Bass reflex	Full-range, Bass reflex Powered speaker (PoE)
Components	LF HF	1.5″ x 24	1.5″ x 16	1.5″ x 8	1.5" x 16
Frequency range	Without port cover	77Hz - 20kHz	81Hz - 20kHz	70Hz - 20kHz	80Hz - 20kHz
(-10dB)	With port cover	98Hz - 20kHz	108Hz - 20kHz	110Hz - 20kHz	80Hz - 20kHz
Nominal coverage	Normal model	H170° x V15° (+7.5 / -7.5 )	H170° x V25° (+12.5 / -12.5 )	H170° x V40° (+20 / -20 )	H170° x V25° (+12.5 / -12.5 )
(Horizontal x Vertical)	Wide mode	H170° x V20° (+7.5 / -12.5 )	H170° x V30° (+12.5 / -17.5 )	-	-
	NOISE	110W	80W	40W	-
Power rating	PGM	220W	160W	80W	-
	PEAK	440W	320W	160W	-
Nominal impedance		8Ω	12Ω	16Ω	-
Transformer tap	100V		ith an optional transformer box (ST-L1): 60W, 30W, 15		-
·	70V	With	an optional transformer box (ST-L1): 60W, 30W, 15W,	7.5W	-
Amplifier type			-		Class-D
Power rating	Dynamic		-		15W (PoE + (IEEE 802.3 at)), 6W (PoE (IEEE 802.3 af))
(Amp)	Continuous			15W (PoE + (IEEE 802.3 at)), 6W (PoE (IEEE 802.3 af))	
SPL	Sensitivity (1W, 1m)	91dB SPL (Half-space)	91dB SPL (Half-space)	89dB SPL (Half-space)	-
	Peak (Calculated, 1m)	117dB SPL	116dB SPL	111dB SPL	102dB SPL**
I/O connectors		Euroblock (2 pin)	Euroblock (2 pin)	Euroblock (2 pin)	RJ45 (Dante)
Magnetically shielded			No		
	Overload protection	Full-	range power limiting to protect network and transduc	cers	-
	Speaker processing		-		Clip limiting, Integral power protection
Protection	Amplifier protection			Over current protection, Over temperature protection, Under voltage lock out, DC detection, Clock detection	
	Power supply protection		Over load protection, Over voltage protection, Under voltage lock out		
Cooling			-		Natural convection
Power requirements			-		PoE + (IEEE 802.3at), PoE (IEEE 802.3af)
			-		Idle: 3W
Power consumption			-		1/8 (Pink Noise): 6W (PoE+ (IEEE 802.3at)), 4.3W (PoE (IEEE 802.3af))
Enclosure material	Cabinet				
	Bottom board		4 5VB)		
Grille material			Powder coated perfe		
Finish	Black model		.9017 (approx.)		
	White model		Munsell N9 / RAL		
Dust and water resistar	nce (IP rating)	IP34*	IP34*	IP33*	-
Dimensions		W54mm (2.1") x H1212mm (47.7") x D104mm (4.1")	W54mm (2.1") x H846mm (33.3") x D104mm (4.1")		
Net weight		5.5kg (12.1lbs)	3.9kg (8.6lbs)	2.1kg (4.6lbs)	5.0kg (11.0lbs)
Packaging		Single	Single	Single	Single
Certificate		CE, RoHS	CE, RoHS	CE, RoHS	CE, RoHS

<sup>\*</sup> IP35 with port cover
\*\* Measured at 2 m; value converted to 1 m is shown (frequency range: 100Hz – 10kHz); IEC noise